dun & bradstreet



March 2021 India | Q1 2021

The Composite CFO Optimism Index increased by 23.6% (q-o-q) to 121.2



Optimism levels for financial performance of the company and macroeconomic scenario increased by 30.7% (q-o-q) and 13.7% (q-o-q), respectively



7/8

Seven of the eight parameters under the financial performance sub index improved in Q1 2021 on a q-o-q basis

65%

of CFOs expect an increase in the

operating margin of their companies, highest in two years

78% of CFOs expect

domestic macro-economic scenario to be favourable during Q1 2021, highest since Q2 2015

59%

of CFOs in the services sector expect the availability of funds in the market to increase in Q1 2021, highest since Q2 2017

45%

of CFOs have stated **risk management** to be their **priority** in the next six months, **highest since Q2 2017**





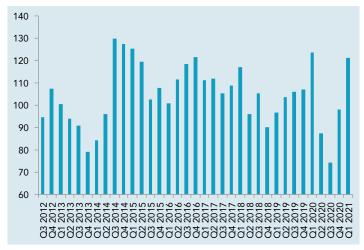








CFO Optimism Index

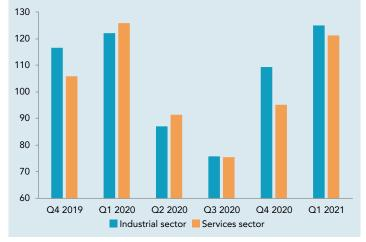


Note: Values represent index level

- The Composite CFO Optimism Index increased by 23.6%, on a q-o-q basis, to 121.2 during Q1 2021
- Optimism levels for financial performance of the company increased by 30.7% (q-o-q)
- Optimism level for macroeconomic scenario increased by 13.7% (q-o-q)

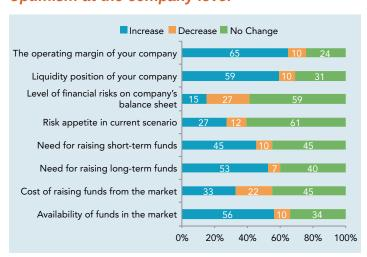
CFO optimism on a sectoral basis

- Optimism level increased by 14.4% (q-o-q) in the industrial sector and by 27.4% (q-o-q) in the services sector
- Optimism level for macroeconomic scenario increased by 11.8% (q-o-q) in the industrial sector and by 14.6% (q-o-q) in the services sector
- Optimism level for financial performance increased by 16.2% (q-o-q) in the industrial sector and by 37.1% (q-o-q) in the services sector



Note: Values represent index level

Optimism at the company level



Note: Values represent % of total responses

- Seven of the eight parameters under the financial performance sub index improved in Q1 2021 on a q-o-q basis
- Percentage of CFO's who have indicated the need for raising short-term funds (45%) and long-term funds (53%) is the highest since the index was instituted in Q2 2012
- 65% of CFOs expect an increase in the operating margin of their companies, highest in two years

Optimism at the company level

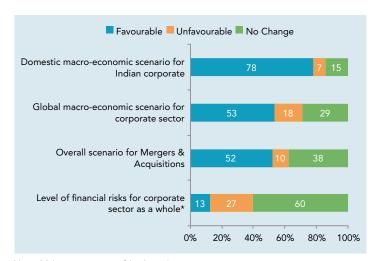


Note: % of CFOs indicating increase for the parameters *Values for the parameter represent % of CFOs indicating decrease for the respective quarters

- 62% of CFOs in the services sector expect the liquidity position of their companies to increase in Q1 2021, highest since Q1 2017
- 32% of CFOs in the industrial sector expect the level of financial risk on their companies' balance sheet to decrease in Q1 2021, highest in a year
- 59% of CFOs in the services sector expect the availability of funds in the market to increase in Q1 2021, highest since Q2 2017

Optimism at the macro level

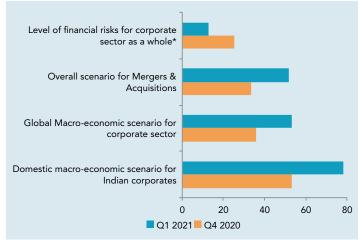
- 52% of CFOs expect the overall scenario for mergers & acquisitions to be favourable during Q1 2021, highest since Q4 2018
- 78% of CFOs expect domestic macro-economic scenario to be favourable during Q1 2021, highest since Q2 2015
- 53% of CFOs expect global macro-economic scenario to be favourable during Q1 2021, highest since Q1 2015



Note: Values represent % of total responses.
*For level of financial risks for the corporate secto

*For level of financial risks for the corporate sector as a whole, unfavourable means increase

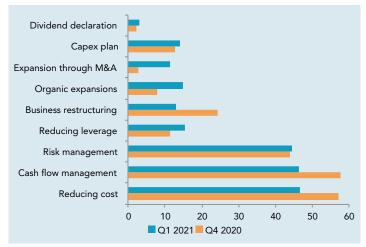
Optimism at the macro level



Note: % of CFOs indicating favourable for the parameters *Values for the parameter represent % of CFOs indicating decrease for the respective quarters

- 81% of CFOs in the services sector expect domestic macro-economic scenario to be favourable during Q1 2021, compared to 51% during Q4 2020
- 13% of CFOs in the services sector expect the level of financial risk for corporate sector as a whole to decrease during Q1 2021, lowest in three quarters
- 50% of CFOs in the industrial sector expect the overall scenario for mergers & acquisitions to be favourable during Q1 2021, highest since Q4 2018

CFO Priority during the next six months

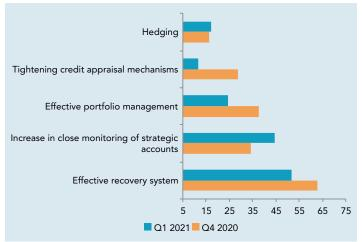


Note: % of CFOs who rated each of the parameters as their strong priority

- 46% of CFOs have stated cash flow management to be their priority in the next six months
- 47% of CFOs have stated reducing cost be their priority in the next six months
- 45% of CFOs have stated risk management to be their priority in the next six months, highest since Q2 2017

Risk management tool to be adopted during the next six months

- 52% of CFOs have stated effective recovery system to be their risk management tool in the next six months
- 24% of CFOs have stated effective portfolio management to be their risk management tool in the next six months
- 45% of CFOs have stated increase in close monitoring of strategic accounts to be their risk management tool in the next six months



Note: % of CFOs who stated each of the risk management tools to be adopted

Research Team: Dr. Arun Singh | Dipshikha Biswas | Raj Kiran

The D&B CFO Optimism Index is arrived at on the basis of a quarterly survey of CFO expectations regarding the financial state of their company as well as overall macroeconomic scenario.

Methodology

For the purpose of conducting the survey, a sample of companies belonging to basic goods, capital goods, intermediate goods, consumer durables, consumer non-durables and the services sector is selected randomly from Dun & Bradstreet's commercial credit information file. The sample selected is a microcosmic representation of India's business community. All the respondents in the survey are asked a set of questions regarding the financial performance of their companies and the overall macroeconomic scenario for the corporate sector in the forthcoming period. The CFOs are asked to state their expectations as to whether the specified parameters pertaining to their respective companies and the overall macroeconomic scenario will register an increase, decrease or show no change in the ensuing quarter as compared to the same quarter in the previous year. Two broad indices, optimism at the company level and optimism at the macroeconomic level, each consisting of 8 and 4 sub-parameters respectively, are then designed.

CFO Optimism Index

Dun & Bradstreet introduced the Composite CFO Optimism Index from Q3 2013. The purpose of the Composite CFO Optimism Index is to capture the aggregate behaviour of the two broad indices. Each of the 12 parameters under the two broad indices has a weight assigned to it. For calculating the Composite CFO Optimism Index, the positive responses for each of these parameters for the period under review are expressed as a proportion of positive responses in the base period (Q2 2012). The parameter weights are then applied to these ratios and the results aggregated to arrive at the Composite CFO Optimism Index. For the purpose of the survey, Q1 is the period between January and March, Q2 is the period between April and June, Q3 is the period between July and September and Q4 is the period between October and December each year. We trust that you will find the D&B CFO Optimism Index as a useful tool in your day-to-day decision making.

Please send your feedback to Dr. Arun Singh, Global Chief Economist, Dun & Bradstreet
Dun & Bradstreet Information Services India Pvt. Ltd., ICC Chambers, Saki Vihar Road, Powai, Mumbai 400 072. CIN - U74140MH1997PTC107813
Tel: 91-22-4941 6666 | Email: SinghArun@DNB.com, India@DNB.com | www.dnb.co.in